

# 144 Cells

Mono Half-Cell 9BB

425-450 W

Power output

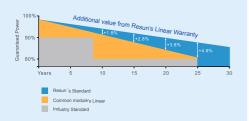
20.37%

The Highest Efficiency

 $0 \sim +5W$ 

Tolerance

## 0.5% Annual Degradation over 30 years



LINEAR PERFORMANCE WARRANTY



## **RS7I-M FULL BLACK**

RS7I-M FULL BLACK HALF-CELL series is produced with high efficiency multi-busbar cells, which can reduce the module internal power loss to improve its conversion efficiency, as well as lower the failure risk caused by cracks and broken busbar to enhance the module reliability. Combined with half-cell technology, the module is highly resistant to hot-spot crisis caused by shadow effect. The full black design makes the module appearance outstanding and ideal for building installations.



#### **High Reliability**

Multi-busbar technology can effectively reduce the reliability risk caused by cells cracks and broken busbar.



#### **Aesthetic Design**

The full black module is aesthetically designed with outstanding and premium visual appearance.



#### **Durability Against Extreme Conditions**

Certified to resist high salt mist and ammonia conditions.



#### **High Efficiency**

Multi-busbar technology can reduce the module internal power loss to improve the module conversion efficiency significantly.



#### **Low-Light Performance**

With high transmittance and anti-reflective 3.2mm tempered glass, the module has stronger performance under low light circumstances.



#### **High Mechanical Strength**

Certified to withstand: high wind load(2400Pa) and snow load(5400Pa).

#### Full range of products and certification systems

ISO9001 TUV PID-FREE CE IEC 61215/61730/61701/62716



















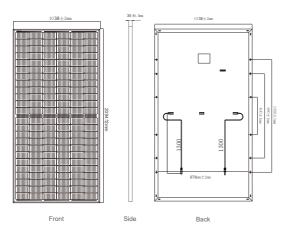


# RS7I-M FULL BLACK

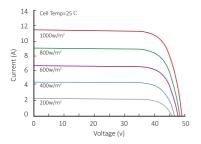


GLOBAL PROFESSIONAL PV PRODUCTS INTEGRATED SOLUTIONS SUPPLIER

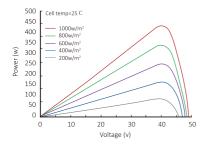
#### Dimension of PV Modules Unit: mm



Current-Voltage Curve (RS7 1-440M)



Power-Voltage Curve (RS7 **I**-440M)



### **Partner information**

ELECTRICAL DATA(STC)						
Rated Power in Watts-Pmax(Wp)	425W	430W	435W	440W	445W	450W
Open Circuit Voltage-Voc(V)	48.3V	48.5V	48.7V	48.9V	49.1V	49.3V
Short Circuit Current-Isc(A)	11.23A	11.31A	11.39A	11.46A	11.53A	11.6A
Maximum Power Voltage-Vmp(V)	40.5V	40.7V	40.9V	41.1V	41.3V	41.5V
Maximum Power Current-Imp(A)	10.5A	10.57A	10.64A	10.71A	10.78A	10.85A
Module Efficiency (%)	19.55%	19.78%	20.01%	20.24%	20.47%	20.70%

 $STC: Irradiance\ 1000\ W/m^2, Cell\ Temperature\ 25^{\circ}C, Air\ Mass\ AM1.5\ according\ to\ EN\ 60904-3.$ 

ELECTRICAL DATA(NOCT)						
Maximum Power-Pmax (Wp)	317.4W	321.1W	324.9W	328.6W	332.3W	336.1W
Open Circuit Voltage-Voc (V)	45.3V	45.5V	45.7V	45.8V	46.0V	46.2V
Short Circuit Current-Isc (A)	9.08A	9.15A	9.21A	9.27A	9.33A	9.38A
Maximum Power Voltage-Vmp(V)	37.7V	37.9V	38.1V	38.3V	38.5V	38.6V
Maximum Power Current-Imp(A)	8.42A	8.47A	8.53A	8.59A	8.64A	8.7A

NOCT: Irradiance at 800 W/m², Ambient Temperature 20°C, Wind Speed 1 m/s.

MECHANICAL DATA		
Solar cells	Half-Cell Mono 166x83mm, 9 Bus bars	
Cell configuration	144 Cells (6x24)	
Module dimensions	2094x1038x35mm	
Weight	25KGS	
Front Cover	3.2mm Tempered Glass	
Frame Material	Black Anodized Aluminum Alloy	
J-BOX	IP67 or IP68, 3 Diodes	
Cable	4mm2(IEC)/12AWG(UL), 1300mm(customized)	
Connectors	MC4 or MC4 Comparable	
Standard Packaging	31pcs/pallet	

TEMPERATURE & MAXIMUM RATINGS		
Nominal Operating Cell Temperature (NOCT)	45°C±2°C	
Temperature Coefficient of Voc	-0.32%/°C	
Temperature Coefficient of Isc	0.05%/°C	
Temperature Coefficient of Pmax	-0.34%/°C	
Operational Temperature	-40~+85°C	
Maximum System Voltage	1500V(IEC)/1500V(UL)	
Max Series Fuse Rating	20A	
Limiting Reverse Current	20A	

PACKAGING CONFIGURATION		
	40HQ	
Modules per container	726pcs	
Package	31pcs/pallet, 2pcs/carton	
Package Number	22pallets + 22cartons	